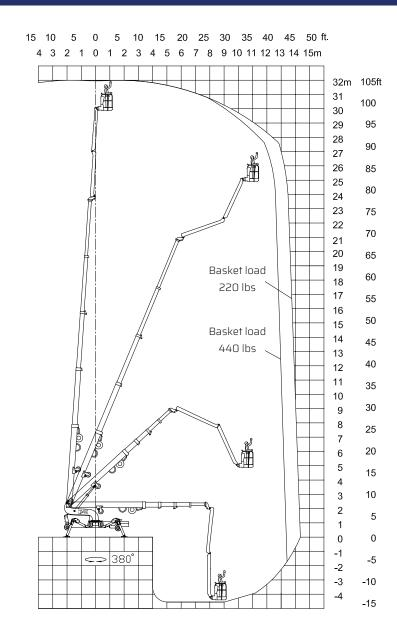
WORKHORSE EQUIPMENT 833-686-9300 info@workhorseequipment.com

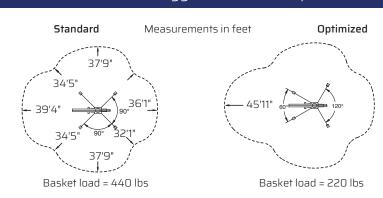


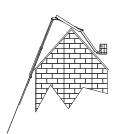


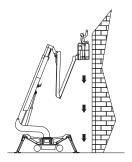
Reach diagram - Optimized position



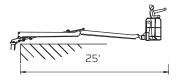
Reach with outriggers in different positions

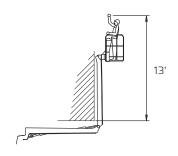








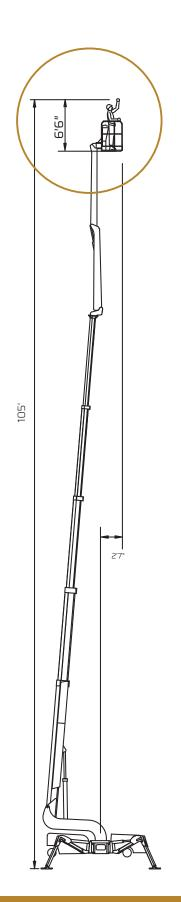


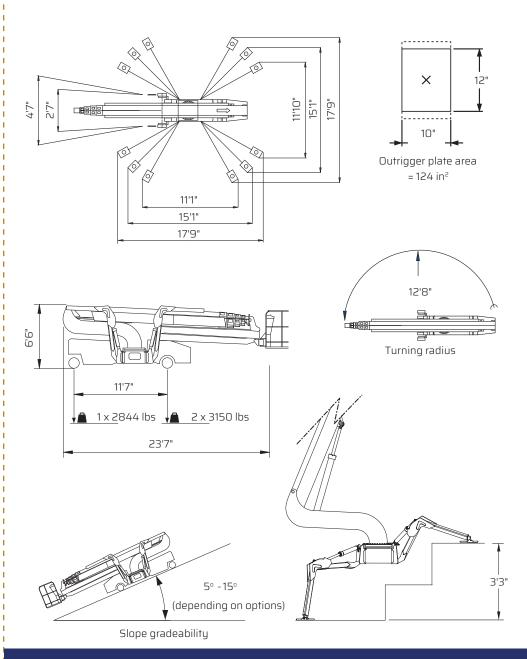




FALCON 105 Wheel

Outer measurements





Additional info:

Weight and ground pressure:

Weight with standard equipment	9150 lbs
Max. ground pressure under 1 wheel	114 PSI
Max. ground pressure under 1 outrigger plate	41 PSI
Front wheel area (depending on wheel type)	1 x 26 in ²
Rear wheel area (depending on wheel type)	2 x 28 in ²